
## SNOW BOOSTER

Level: 0

Paper Size: 8.5" x 11"



## **Instructions**

- 1. Print 2 Booster Packs to create 1 Magic Jr. deck.
- 2. Cut out all the cards and Tired counters.
- 3. Cut the dual castles in half to create a 2-color castle.
- 4. Glue to normal Magic cards (like tokens or basic lands).
- 5. Put cards in card sleeves.
- 6. Shuffle and play!









































## PATREON DADMAGIO

**Enjoying the game?** 

Please consider supporting our project at <a href="mailto:patreon.com/Dadmagic">patreon.com/Dadmagic</a>

With your help we can continue to create more sets, more levels, more lesson plans, and *more* more!